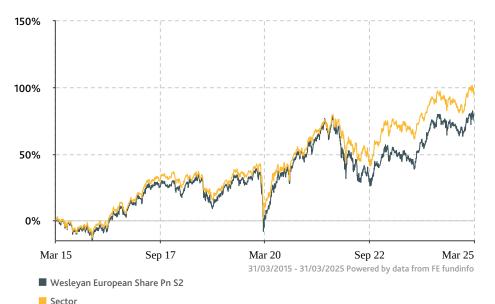
## WESLEYAN EUROPEAN SHARES PENSION FUND (SERIES 2)

#### 31 March 2025

## FUND OBJECTIVE

The Wesleyan European Shares Fund aims to invest in one or more external funds that are most likely to deliver consistent performance over longer periods. The Fund seeks to provide capital growth over the medium to long term by investing predominantly in externally managed funds specialising in European (excluding UK) shares. The Fund is currently invested in the Miton European Opportunities Fund and JPM Europe Dynamic Ex UK Fund.

#### FUND PERFORMANCE (AS AT 31/03/2025)



Please note that past performance is not a reliable guide to future performance and the value of your investment can go down as well as up, so you could get back less than you invested.

## CUMULATIVE PERFORMANCE (AS AT 31/03/2025)

	1 Year	3 Years	5 Years	10 Years	Since Fund Launch
Wesleyan European Share Pn S2	-0.42%	14.88%	73.62%	75.00%	195.48%
Sector	-0.04%	18.74%	72.11%	92.71%	219.73%
Quartile rank	3	3	3	4	-

The table above shows the cumulative performance of the fund compared to the sector.

## ANNUAL PERFORMANCE (AS AT 31/03/2025)

	to	to	31/03/2022 to 31/03/2023	to	31/03/2020 to 31/03/2021
Wesleyan European Share Pn S2	-0.42%	16.76%	-1.20%	1.98%	48.19%
Sector	-0.04%	12.70%	5.41%	4.76%	38.36%

The table above shows the percentage growth rate (PGR) of the fund compared to the sector.

Source: FE fundinfo and Wesleyan as at 31/03/2025.

# WESLEYAN

## **FUND FACTS**

Fund provider:	Wesleyan
	Assurance Society
Fund type:	Pension Fund
Asset class:	Equity
Sector <sup>1</sup> :	ABI Europe excluding UK Equities
Citicode:	I18M
ISIN code:	GB00B78M3Y15
Launch date:	17/12/2012
Domicile:	United Kingdom
Total Fund Size (as at 31/03/2025)*:	£6.72m
Single price (as at 31/03/2025):	307.30p
Annual Management Charge (AMC)**:	0.50%
Total Cost***:	1.25%

\* Fund Size is for Series 1 and 2 of the Wesleyan European Shares Pension Fund.

\*\* The AMC is the amount that Wesleyan charge for managing the fund.

\*\*\* This Wesleyan Assurance Society fund invests in the funds of third-party fund managers. These funds have their own costs and charges and are included in the total cost figure shown above. If you opt into the Ongoing Advice Service with Wesleyan Financial Services, an additional 0.5% will apply.

Details of our product charges can be found in the Key Features Document for the relevant product on www.wesleyan.co.uk

The performance figures shown include all returns net with income reinvested and after the fund charges have been deducted, including those of any underlying fund(s). Up to date information about fund prices can be found at www.wesleyan.co.uk.

## WESLEYAN EUROPEAN SHARES PENSION **FUND (SERIES 2)**

31 March 2025

## **TOP HOLDINGS**

(as at 31/03/2025)

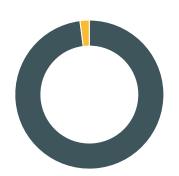
CASH

Name	%
JPM EUROPE DYNAMIC EX UK	69.66%
MITON EUROPEAN OPPORTUNITIES FUND	29.96%

(as at 31/03/2025)

EUROPEAN (EX UK) EQUITIES

### ASSET BREAKDOWN



#### SECTOR BREAKDOWN

(as at 31/03/2025)



(as at 31/03/2025)	
FINANCIALS	20.36%
HEALTH CARE	17.45%
INDUSTRIALS	12.90%
INFORMATION TECHNOLOGY	7.63%
BUILDING & CONSTRUCTION	3.27%
OIL & GAS	3.20%
UTILITIES	2.79%
CONSUMER GOODS	2.72%
HARDWARE	2.23%
CASH	3.12%
OTHER	24.32%

#### **REGIONAL BREAKDOWN** (as at 31/03/2025)

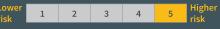


Due to rounding percentages may not precisely reflect the absolute figures, and some may appear as zero.

EUROPE (EX UK)

CASH

## FUND RISK RATING



We rate this fund as Higher Risk/Reward. This means it is suitable for investors looking for the highest returns and who accept investing up to 100% in higher risk assets to achieve this. This means when investments are cashed in there is an increase risk that they may be worth less than the amount invested. It is likely that the value of investments will move up and down.

## **ABOUT FUND MANAGER**



97.99%

96.88%

3.12%

2.01%

Name: Nikesh Patel Start Date: 01/01/2024

Nikesh joined Wesleyan in 2014, after attaining a master's degree in Mathematics at the University of Birmingham in 2013. His first role at Wesleyan was as an Investment Analyst primarily researching UK and international companies. Nikesh has been a CFA charterholder since 2018. In early 2024, he became a Fund Manager and is responsible for selecting and monitoring the external funds held within the Wesleyan life and pension product range.

#### **Head Office**

Wesleyan Assurance Society **Colmore Circus Birmingham B4 6AR** Tel: 0345 351 2352 Fax: 0121 200 2971 Website: www.wesleyan.co.uk

Advice is provided by Wesleyan Financial Services Ltd.'WESLEYAN' is a trading name of the Wesleyan Group of companies. Wesleyan Financial Services Ltd (Registered in England and Wales No. 1651212) is authorised and regulated by the Financial Conduct Authority and is wholly owned by Wesleyan Assurance Society. Wesleyan Assurance Society is authorised by the Prudential Regulation Authority and regulated by the Financial Conduct Authority and the Prudential Regulation Authority. Incorporated in England and Wales by Private Act of Parliament (No. ZC145). Registered Office: Colmore Circus, Birmingham B4 6AR. Telephone calls may be recorded for monitoring and training purposes.